RCBO Combined MCB and RCCB series BOLF, 2pole, 10kA, type A



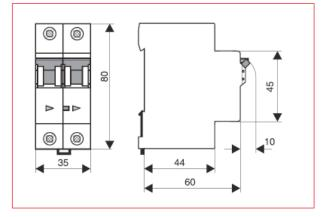
Schrack-Info

- 2-pole-version
- Sensitivity: pulse current sensitive (type A)
- Tripping independent of line voltage
- Power connection directional
- Double terminal on the top and on the bottom with guide for secure terminal connection
- Indicator: blue: switch off default, white: switch off manual
- Contact position color indicator (red/green)

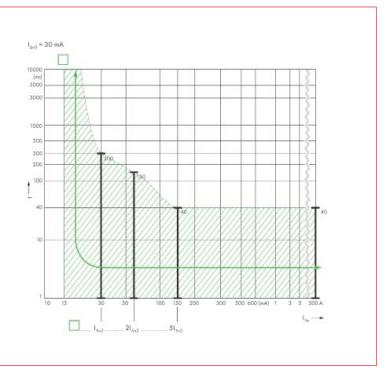
BO617216

Standards:	IEC/EN 61009	
Pole	2-pole	
Rated voltage Us:	230V-AC	
Rated frequency:	50/60Hz	
Rated current IAn:	30mA, 100mA	
Tripping-type:	A, pulse current sensitive	
Delay-type:	undelayed	
Surge current proof:	250A (8/20 μs)	
Tripping:	line voltage-independent	
Rated current In:	10 - 20A	
Tripping characteristic:	B, C	
Rated short-circuit capacity lcn:	10kA according EN 61009	
Energy limiting class:	3	
Max. back up fuse:	max. 100A gG/gL	
Rated impulse withstand voltage Uimp:	4kV	
Rated tripping temperature:	-25°C up to +40°C	
Operating temperature:	-40°C up to +75°C	
Calibrated for ambition temperature:	+30°C	
Degree of protection:	IP 20 (covered IP40)	
Operating position:	in any position	
Endurance:	> 4.000 operating cycles (mechanical > 20.000)	
Finger and hand touch safe:	acc. to BGV A3	
Terminals:	Double clamp / lift terminal	
Terminal cross-section:	1 - 25mm ²	
Terminal width 1 MW:	17,8mm	
Terminal tightening torque:	2 - 2,4Nm	
Mounting:	on DIN rail by latching snap-on mounting	

Dimensions



Tripping characteristic undelayed

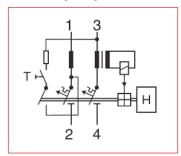


RCBO Combined MCB and RCCB 2pole, 10kA, type A, 30mA



BO617216

Wiring diagram



DESCRIPTION	AVAILABLE	ORDER NO.
Characteristic B		
10A		BO618210
13A		BO618213
16A		BO618216
20A		BO618220
Characteristic C		
10A		BO617210
13A		BO617213
16A		BO617216



Most common accessories:

Auxiliary contact 1NO/1NC BM900001

Page

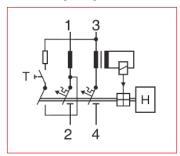
129

RCBO Combined MCB and RCCB 2pole, 10kA, type A, 100mA



BO617216

Wiring diagram



DESCRIPTION	AVAILABLE	ORDER NO.
Characteristic B		
10A		BO718210
13A		BO718213
16A		BO718216
20A		BO718220
Characteristic C		
10A		BO717210
13A		BO717213
16A		BO717216
20A		BO717220



Schrack-Info

Most common accessories:

Auxiliary contact 1NO/1NC BM900001

